DIXIT RA4 RECESSED

E5604521

base number

1.To build a product code in our configurator select the specify button on the base model # product page

2. To build a manual product code on this datasheet choose from the $\,$ options listed below in blue font and add the suffix to the base model #

GENERAL

CENTEROLE
Series: Dixit
Subseries: Dixit RA4
Brand: Ivela
Division: Exterior
Mounting Type: Recessed
Mounting Location: Ceiling
Subcategory: Downlight

Mounting Location: Ceiling
Subcategory: Downlight
PHYSICAL
Shape: Round
Diameter (mm): 41
Diameter (in): $1\frac{5}{4}$
Height (mm): 45
Height (in): 1 ³ / ₄
Min. Recessing Depth (mm): 55
Min. Recessing Depth (in): 2 3/16
Light Distribution: Direct
Weight (kg): 0.1
Weight (lbs): 0.22
Diffuser: Clear polycarbonate
Fixture Finish: MWH
Fixture Material: Aluminum Die Cast
Cut-out Measurements: 36mm / 1 7/16"

ELECTRICAL
Lamp Type: LED
Total Output Wattage (W): 4.6
Dimming: Non-Dimming / Phase Dimming (120Vac only) / 0-10V Dimming
Driver Included: No
Driver Location: Remote
Driver Type: Constant Current - 120 / 277Vac
Driver Class: Class 2
Input Voltage (V): 120 - 277
Constant Current (MA): 500
LED

LED	
Color Temperature (°K): 3000	
Max. Delivered Lumen (lm): 320	
Efficiency (%): 59.3	
Lamp Life (hrs): 50000	

OPTICAL

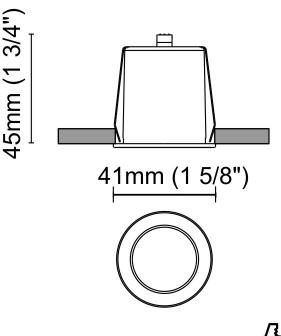
Optic°: 60

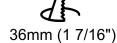
DATINGS AND CEPTIFICATIONS

r	RATINGS AND CERTIFICATIONS
(Certified By: Certified for North American Standards
П	P rating: IP43
Ī	K Rating: IK07

PROJECT			
TYPE			
SPECIFIER			
QUANTITY			
DATE			







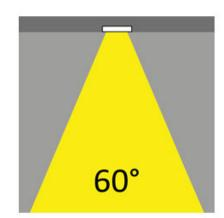


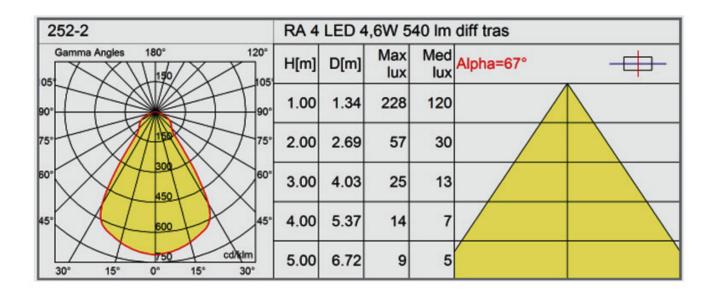


DIXIT RA4 RECESSED

E5604521

PROJECT	
ТҮРЕ	
SPECIFIER	
QUANTITY	
DATE	







DIXIT RA8 RECESSED

E56096-

base number

Color Temperature

 $1. To \ build\ a\ product\ code\ in\ our\ configurator\ select\ the\ specify\ button\ on\ the\ base\ model\ \#\ product\ page$

2. To build a manual product code on this datasheet choose from the options listed below in blue font and add the suffix to the base model #

GENERAL

Series: Dixit	
Subseries: Dixit RA8	
Brand: Ivela	
Division: Exterior	
Mounting Type: Recessed	
Mounting Location: Ceiling	
Subcategory: Downlight	

oubcategory: Dominight
PHYSICAL
Shape: Round
Diameter (mm): 95
Diameter (in): 3 ³ / ₄
Height (mm): 89
Height (in): 3 ½
Min. Recessing Depth (mm): 129
Min. Recessing Depth (in): $5\frac{1}{16}$
Light Distribution: Adjustable / Direct
Weight (kg): 0.7
Weight (lbs): 1.54
Diffuser: Clear Polycarbonate
Fixture Finish: MWH
Fixture Material: Aluminum Die Cast
Cut-out Measurements: 86mm / 3 3/8"

ELECTRICAL

Lamp Type: LED
Total Output Wattage (W): 12
Dimming: Tri-Mode (Non-Dimming and Phase Dimming (120Vac only) and 0-10V Dimming)
Driver Included: No
Driver Location: Recessed Housing
Driver Type: Constant Current - Universal
Driver Class: Class 2
Housing: See Components
Input Voltage (V): 120 - 277
Constant Current (MA): 350

LED

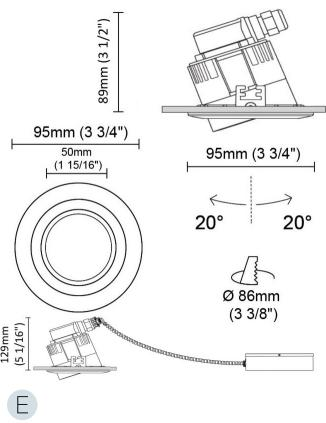
Number of LEDs: 1	
Color Temperature (°K): 2700 / 3000	
Max. Delivered Lumen (lm): 1447	
Nominal Lumen (lm): 1650	
CRI: >80 CRI	
Efficiency (%): 87.7	
Lamp Life (hrs): 50000	
Upon Request: 3500K upon request	

Efficiency (%): 87.7 Lamp Life (hrs): 50000 Upon Request: 3500K upon request OPTICAL Reflector°: Mirror-metallized thermoplastic material Optic°: 26 Beam Angle: Symmetric Adjustability: Tilt ±20° Upon Request: Optics 45° (mirror-metallized) / 65° (white) RATINGS AND CERTIFICATIONS	CNI 60 CNI
Upon Request: 3500K upon request OPTICAL Reflector°: Mirror-metallized thermoplastic material Optic°: 26 Beam Angle: Symmetric Adjustability: Tilt ±20° Upon Request: Optics 45° (mirror-metallized) / 65° (white)	Efficiency (%): 87.7
OPTICAL Reflector°: Mirror-metallized thermoplastic material Optic°: 26 Beam Angle: Symmetric Adjustability: Tilt ±20° Upon Request: Optics 45° (mirror-metallized) / 65° (white)	Lamp Life (hrs): 50000
Reflector°: Mirror-metallized thermoplastic material Optic°: 26 Beam Angle: Symmetric Adjustability: Tilt ±20° Upon Request: Optics 45° (mirror-metallized) / 65° (white)	Upon Request: 3500K upon request
Optic°: 26 Beam Angle: Symmetric Adjustability: Tilt ±20° Upon Request: Optics 45° (mirror-metallized) / 65° (white)	OPTICAL
Beam Angle: Symmetric Adjustability: Tilt ±20° Upon Request: Optics 45° (mirror-metallized) / 65° (white)	Reflector°: Mirror-metallized thermoplastic material
Adjustability: Tilt ±20° Upon Request: Optics 45° (mirror-metallized) / 65° (white)	Optic°: 26
Upon Request: Optics 45° (mirror-metallized) / 65° (white)	Beam Angle: Symmetric
	Adjustability: Tilt ±20°
RATINGS AND CERTIFICATIONS	Upon Request: Optics 45° (mirror-metallized) / 65° (white)
	RATINGS AND CERTIFICATIONS
Certified By: Certified for North American Standards	

Certified By: Certified for North American Standards
IP rating: IP66
IK Rating: IK08

PROJECT
TYPE
SPECIFIER
QUANTITY
DATE






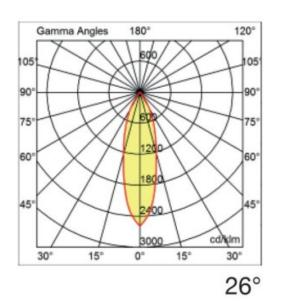
Page 3/10

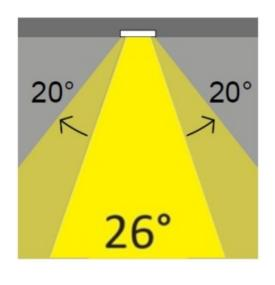


DIXIT RA8 RECESSED

E56096-







	DP		DV	•	Order Example 🦠 K°
Dimming	Phas	e C)-10V		L5XXXXXX-DV-30K
Color	27K	30K	35K	K°	§ 9 §
Temperature	2700K	3000K	3500K		30



DIXIT RA8 RECESSED

E56103-

base number

Temperature

 $1. To \ build\ a\ product\ code\ in\ our\ configurator\ select\ the\ specify\ button\ on\ the\ base\ model\ \#\ product\ page$

2. To build a manual product code on this datasheet choose from the options listed below in blue font and add the suffix to the base model #

GENERAL

Series: Dixit
Subseries: Dixit RA8
Brand: Ivela
Division: Exterior
Mounting Type: Recessed
Mounting Location: Ceiling
Subcategory: Downlight

Subcategory: Downlight

PHYSICAL

Shape: Round

Diameter (mm): 80

Diameter (in): 3 ½

Height (mm): 81

Height (in): 3 ¾

Min. Recessing Depth (mm): 121

Min. Recessing Depth (in): 4 ¾

Light Distribution: Direct

Weight (kg): 0.4

Weight (lbs): 0.88

Diffuser: Clear Polycarbonate

Fixture Finish: MWH

Fixture Material: Aluminum Die Cast

Cut-out Measurements: 70mm / 2 3/4"

ELECTRICAL

Lamp Type: LED
Total Output Wattage (W): 9 / 12
Dimming: Tri-Mode (Non-Dimmi

Dimming: Tri-Mode (Non-Dimming and Phase Dimming (120Vac only)

and 0-10V Dimming)
Driver Included: No

Driver Location: Recessed Housing

Driver Type: Constant Current - Universal

Driver Class: Class 2

Housing: See Components

Input Voltage (V): 120 - 277

Constant Current (MA): 250 / 350

LED

Number of LEDs: 1

Color Temperature (°K): 2700 / 3000 / 4000

Max. Delivered Lumen (lm): 1096 - 1140 / 1447 - 1491

CRI: >80 CRI

Efficiency (%): 87.7

Lamp Life (hrs): 50000

Upon Request: 3500K upon request

OPTICAL

Reflector°: Mirror-metallized thermoplastic material

Optic°: 26

Beam Angle: Symmetric

Adjustability: Fixed

Upon Request: Optic 45° (mirror-metallized) / 65° (white)

RATINGS AND CERTIFICATIONS

Certified By: Certified for North American Standards

IP rating: IP65
IK Rating: IK08

Glare Rating: ≤ 19

Zaneen Group Inc. © 2024, T 1800-388-3382, F 416-247-9319, www.zaneen.com

PROJECT

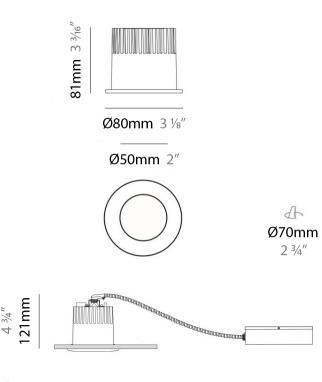
TYPE

SPECIFIER

QUANTITY

DATE

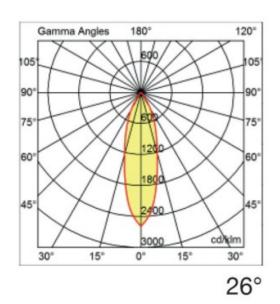




DIXIT RA8 RECESSED

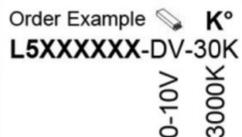
E56103-

PROJECT			
TYPE			
SPECIFIER			
QUANTITY			
DATE			





	DP		DV	•
Dimming	Phas	e C)-10V	
Color	27K	30K	35K	K°
Temperature	2700K	3000K	3500K	





DIXIT RA7 RECESSED

E5612021

base number

1.To build a product code in our configurator select the specify button on the base model # product page

2. To build a manual product code on this datasheet choose from the options listed below in blue font and add the suffix to the base model #

GENERAL

	
Series: Dixit	
Subseries: Dixit RA7	
Brand: Ivela	
Division: Exterior	
Mounting Type: Recessed	
Mounting Location: Ceiling	
Subcategory: Downlight	

mounting Eccucion century	
Subcategory: Downlight	
PHYSICAL	
Shape: Round	
Diameter (mm): 67	
Diameter (in): 2 ½	
Height (mm): 23	
Height (in): 7/8	
Min. Recessing Depth (mm): 30	
Min. Recessing Depth (in): 1 ³ / ₁₆	
Light Distribution: Direct	
Weight (kg): 0.1	
Weight (lbs): 0.22	
Diffuser: Opal Polycarbonate	
Fixture Finish: MWH	
Fixture Material: Aluminum Die Cast	

ELECTRICAL

Lamp Type: LED
Total Output Wattage (W): 4.6
Dimming: Tri-Mode (Non-Dimming and Phase Dimming (120Vac only) and 0-10V Dimming)
Driver Included: No
Driver Location: Remote
Driver Type: Constant Current - Universal
Driver Class: Class 2
Input Voltage (V): 120 - 277
Constant Current (MA): 500

LED

Color Temperature (°K): 3000	
Max. Delivered Lumen (lm): 378	
CRI: >85 CRI	
Lamp Life (hrs): 50000	

OPTICAL

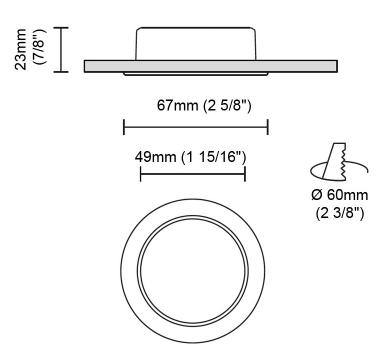
Optic°: 120

RATINGS AND CERTIFICATIONS

Certified By: Certified for North American Standards	
IP rating: IP44	
IK Rating: IK07	

PROJECT			
TYPE			
SPECIFIER			
QUANTITY			
DATE			





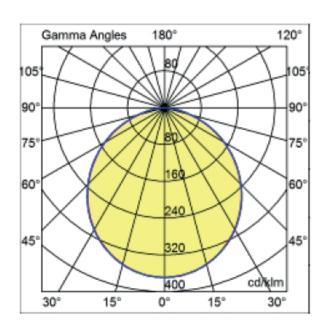


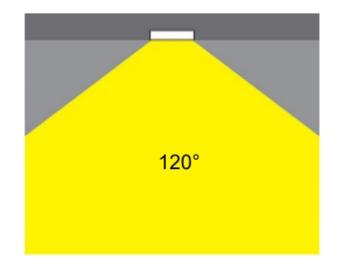


DIXIT RA7 RECESSED

E5612021

ROJECT	
YPE	
PECIFIER	
UANTITY	
ATE	









DIXIT

COLOR FINISH CHART

PROJECT		
TYPE		
SPECIFIER		
QUANTITY		
DATE		

Fixture Finish

Matte White - MWH

Digital: Not all screens are calibrated the same, and therefore, colors will appear differently between screens. **Physical:** When texture is involved, there will be variations in color, character and tone within a product series and between product families.





DIXIT

PROJECT
TYPE
SPECIFIER
QUANTITY
DATE

LEGEND

<u></u>	floor-mounted	¥	pivotable	⊛	special LED (upon request) RGB, RGBW, tunable, gold+, meat+, art+, fashion+
7	wall and ceiling: recessed and surface mounted	S	rotating	0	warm dim / natural dimming LED
\uparrow	ceiling-mounted and wall-mounted	X	illuminate tilted	0	rechargeable battery powered
\rightarrow	wall-mounted	I	color of suspension cable	in the second	fixture with natural vivid LED (upon request)
Y	omni-directional light distribution		length of suspension cable	CRI	color rendering index
À	direct light distribution		reflector degree selection	(K)	color temperature
	direct/indirect light distribution	s s	super spot	LM	lumen (luminous flux)
Y	indirect light distribution	*	lens	₩)	efficacy (lumens per watt)
	asymmetric light distribution	8	lens pack	UGR	Unified Glare Rating (UGR) range from 5-40
$\overline{\mathbf{A}}$	aura light distribution	0	shine ring	*	marine grade (AISI 316 stainless steel)
R	round wall or ceiling cut-out	0	integrated shine ring with diffuser	30	walk on
ZŢ	square wall or ceiling cut-out	Ċ	free individual colors 01-29	②	drive on
4	the supplied jig specifies the cutout dimensions	C	individual colors: 00 (free of charge), 01-25 (extra charge)	DSC	Dark Sky Compliance
d •→	minimum distance (meters) lamp - object	♦	luminaire part to be colored (F1)	Ġ	Americans with Disabilities Act (less than 4" off the wall located between 27"-84" from floor)
主	recessed depth	lack	luminaire part to be colored (F2)		lamp protected against explosion
<u></u>	ceiling thickness in mm		luminaire part to be colored (F3)		blown glass using traditional methods by master glass blower
1	ceiling thickness selection		luminaire part to be colored (F4)	● ⑨	acoustic material
	dimmable DP (phase), DV (0-10V), DD (dali), DS (step-dim)	•	luminaire part to be colored (F5)		protection class I, protection insulation
	included or excluded LED driver/transformer/ control gear		color of 3-circuit adaptor		protection class II, protection insulation
8	separately switchable	\odot	indirect diffuser	. .	ETL Certified to UL and CSA Standards
9	sensor	0	direct diffuser	շ (Մ) սո	UL Certified to UL and CSA Standards
	remote control	0	ball-proof (upon request)	(II)	CSA Certified to UL and CSA Standards
9	available upon request	0	accessory	(Z)	Certified for North American Standards

IP RATING

IP20	protected against ingress of solid bodies greater than 12.5mm (finger)				
IP33	protected against ingress of solid bodies greater than 2.5mm protected against sprays of water up to 60 degrees from the vertical (rain)				
IP40	protected against ingress of solid bodies greater than 1mm (wire) no protection against the ingress of moisture				
IP43	protected against ingress of solid bodies greater than 1mm (wire) protected against sprays of water up to 60 degrees from the vertical (rain)				
IP44	protected against ingress of solid bodies greater than 1mm (wire) protected against water splashed from all directions				
IP54	protected against limited ingress of dust (wet rooms/covered outdoor areas) protected against water splashed from all directions				
IP65	protected against ingress of dust protected against jets of water				
IP66	protected against ingress of dust protected against powerful jets of water or heavy seas				
IP67	protected against ingress of dust protected against immersion of water between 15cm - 1m for 30 minutes				
IP68	protected against ingress of dust protected against immersion of water under pressure for long periods				

IK RATING

above the surface)

IK02	above the surface)			
IK03	protected against 0.35 joules impact (equivalent to 0.25kg mass dropped from 140mm above the surface)			
IK04	protected against 0.5 joules impact (equivalent to 0.25kg mass dropped from 200mm above the surface)			
IK05	protected against 0.7 joules impact (equivalent to 0.25kg mass dropped from 280mm above the surface)			
IKO6	protected against 1 joules impact (equivalent to 0.25kg mass dropped from 400mm above the surface)			
IK07	protected against 2 joules impact (equivalent to 0.5kg mass dropped from 400mm above the surface) $$			
IK08	protected against 5 joules impact (equivalent to 1.7kg mass dropped from 300mm above the surface)			
IK09	protected against 10 joules impact (equivalent to 5.0kg mass dropped from 200mm above the surface)			

protected against 20 joules impact (equivalent to 5.0kg mass dropped from 400mm above the surface)

protected against 0.14 joules impact (equivalent to 0.25kg mass dropped from 56mm

protected against 0.2 joules impact (equivalent to 0.25kg mass dropped from 80mm